

Friday, March 09, 2018

FX Themes/Strategy/Trading Ideas

- The USD pulled higher across G10 space on Thursday signed off on a watered down version of steel and aluminum tariffs (exemption for Mexico and Canada pending Nafta negotiations, with latitude for exemptions for other countries to apply for exemptions). Early in Asia on Friday, the Fed's George (hawk; non-voter) also noted that the tax overhaul had shifted economic outlook risks to the upside positive for the USD.
- Meanwhile, the EUR was also weighed after the ECB Council meeting. Although the ECB omitted the prior reference to larger asset purchases, Draghi's subsequent caution towards a potential trade war undermined the common unit. Meanwhile, although the 2018 growth forecast was raised, the ECB's President continued to remain explicitly (and painstakingly) sanguine on inflation prospects.
- Sentiment in Asia was given a boost this morning after Fox News reported that that North Korea has offered to halt nuclear testing and Kim Jong Un had offered to meet US President Trump. The White House subsequently stated that the President had accepted the invitation to meet.
- Overall, amid global equities, the FXSI (FX Sentiment Index) slipped further within Risk-Off territory on Thursday and the Index may potentially dip into Risk-Neutral territory by the end of the week.
- However, ahead of tonight's US NFP (mkts: +205k) at 1330 GMT, the DXY may remain buoyant after surfacing above 90.00 overnight, especially with the Pyongyang headlines this morning lending support to the greenback (but not for the cyclicals). To this end, note softer UST/bund yields overnight.
- With negative US-centric headline risks still prevalent, rate differentials bearing little relevance in the near term, risk appetite levels estimated to be in Risk-Off territory, and short term implied valuations southbound, the USD-JPY we think may remain on a slippery slope. We initiated a tactical short USD-JPY at 106.00 on Thursday, targeting 103.80 and place a stop at 107.10.

Treasury Research & Strategy

Emmanuel Ng

+65 6530 4073

ngcyemmanuel@ocbc.com

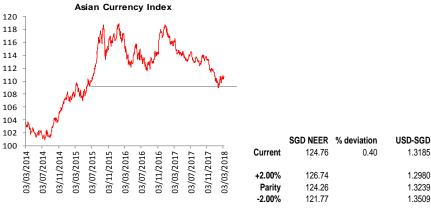
Asian FX

 An unusual mix of strong positive Asian equities but USD resilience may prevail into the US NFP later today. On the net portfolio inflow front, the KRW (already underpinned by the latest de-nuclearization headlines) is expected to be on relatively firmer footing compared to the likes of the INR



and IDR. Elsewhere, net outflows for the THB are attempting to stabilize. As we noted previously, with little in the way of a strong net inflow buffer, expect USD-Asia to be held hostage by the firmer USD intra-day. Overall, the **ACI** (Asian Currency Index) is expected to drift higher within its recent range.

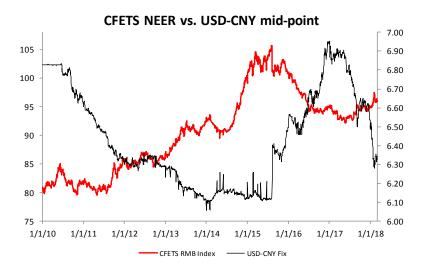
- China: Despite the seasonality attached to the month, the raft of February economic releases remain indicative of a stable macroeconomic outlook, with aggregate financing clocking a better than expected CNY1.17tn. The PPI reading softened to 3.7% yoy (from 4.3%) while CPI picked up to 2.9% yoy from 1.5% on the back of base effects. Note that the PBOC's Zhou reiterated this morning that the China is in a stage of stabilizing leverage.
- Thailand: The BOT governor continues to emphasize the accommodative stance of monetary policy, adding that inflationary pressure are negligible.
- SGD NEER: The SGD NEER is a tough higher at around +0.40% above its perceived parity (1.3239) with NEER-implied USD-SGD thresholds firmer on the day amid the current greenback environment. Expect a +0.20% (1.3213) to +0.50% (1.3174) range. On the upside, expect also the 55-day MA (1.3225) to cap with the downside bordered by 1.3140.



Source: OCBC Bank

 CFETS RMB Index: The USD-CNY mid-point rose (as largely expected) to 6.3451 from 6.3239 on Thursday, pulling the CFETS RMB Index lower to 95.95 from 95.97. Overall, the relative stability on the Index continues despite the broad dollar's recent gyrations. Elsewhere, CNH riskies have also moderated from pricing in significantly stronger USD prospects at this juncture.





Source: OCBC Bank, Bloomberg

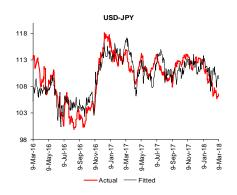


G7



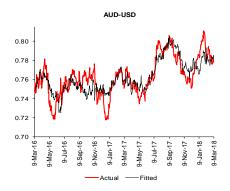
 EUR-USD With Draghi masterfully fending off untoward EUR strength as the ECB gradually alters its forward guidance, note that short term implied valuations remain static (if not slightly top heavy in the near term). In the interim, preference to fade upticks within the 55-day MA (1.2241) and 1.2450 ahead of the US NFP.

Source: OCBC Bank



• USD-JPY The BOJ MPC this morning saw policy parameters unchanged as expected but expect governor Kuroda to continue to downplay any hawkish policy expectations. Despite the market's positive take on the USD-JPY in the face of the Pyongyang-related headlines this morning, note that short term implied valuations for the pair remain soggy. Expect a 106.20-107.35 range pre-NFP.

Source: OCBC Bank



• AUD-USD The recovery in global risk appetite levels, if it manages to sustain itself beyond the next 12 hours, may eventually serve to underpin the likes of the AUD (although the specter of global trade tensions may not dissipate that rapidly). The AUD-USD may thus continue to orbit (albeit still a little top heavy) its 200-day MA (0.7796) pending further external cues.

Source: OCBC Bank



 GBP-USD Short term implied valuations are dipping slightly and this may keep the cable on the south side of its 55-day MA (1.3834). Structurally, note also less than 'friendly' Brexit-related headlines thus far this week, keeping the EUR-GBP persistently above 0.8900 despite Draghi yesterday.

Source: OCBC Bank



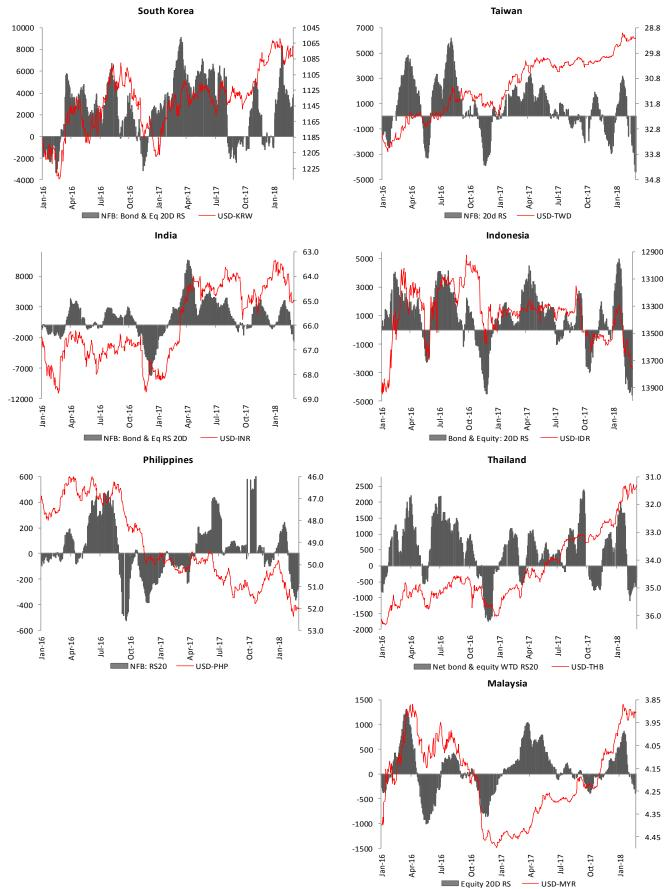


Source: OCBC Bank

• **USD-CAD** The CAD may receive a reprieve after the latest tariff exemption from the US and the pair may hug the 1.2900 handle in the interim. Note however that short term implied valuations for the pair remain aloft and investors may continue pick bottoms within 1.2800-1.36000.





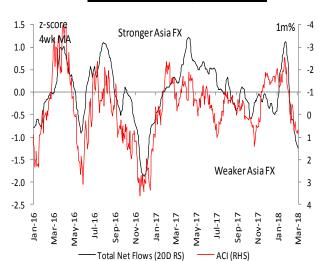


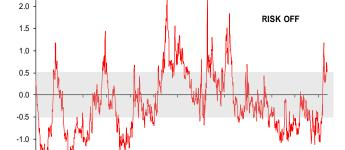


RISK ON

2-Jan-18







FX Sentiment Index

Source: OCBC Bank

2.5

-2.0

Source: OCBC Bank

<u>1M</u>	Corre	<u>elatio</u>	on N	<u>latr</u>	<u>ix</u>

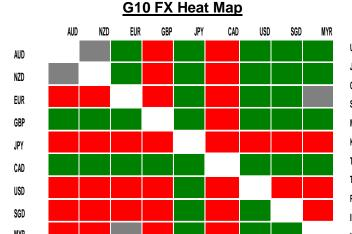
	DXY	USGG10	CNY	SPX	MSELCAPF	CRY	JPY	CL1	VIX	ITRXEX	CNH	EUR
DXY	1.000	-0.344	-0.089	-0.324	-0.101	-0.144	0.321	-0.110	0.269	-0.099	0.612	-0.946
SGD	0.845	-0.384	-0.182	-0.695	-0.307	-0.420	0.617	-0.238	0.645	-0.036	0.616	-0.872
CHF	0.802	-0.290	-0.134	-0.002	-0.008	0.073	0.087	-0.086	-0.013	-0.318	0.487	-0.632
CNH	0.612	-0.068	0.638	-0.403	-0.029	-0.116	-0.049	-0.266	0.100	0.146	1.000	-0.595
INR	0.531	0.082	0.532	0.351	0.458	0.527	-0.487	0.241	-0.493	-0.015	0.510	-0.427
MYR	0.481	-0.485	0.061	-0.707	-0.567	-0.730	0.510	-0.589	0.595	0.378	0.302	-0.433
THB	0.463	-0.384	-0.159	-0.899	-0.650	-0.606	0.738	-0.376	0.815	0.102	0.446	-0.459
CAD	0.458	0.093	0.433	0.295	0.271	0.494	-0.575	0.127	-0.482	-0.036	0.485	-0.286
IDR	0.385	0.034	0.568	0.298	0.189	0.358	-0.654	-0.042	-0.550	0.180	0.426	-0.186
KRW	0.375	-0.516	-0.325	-0.724	-0.635	-0.499	0.682	-0.215	0.804	0.071	-0.004	-0.352
JPY	0.321	-0.406	-0.670	-0.591	-0.525	-0.537	1.000	-0.148	0.829	-0.259	-0.049	-0.364
TWD	-0.006	-0.527	-0.092	-0.753	-0.762	-0.690	0.510	-0.512	0.714	0.326	-0.041	0.024
CNY	-0.089	0.322	1.000	0.073	0.269	0.144	-0.670	-0.166	-0.458	0.576	0.638	0.074
USGG10	-0.344	1.000	0.322	0.419	0.358	0.295	-0.406	0.172	-0.606	0.234	-0.068	0.300
PHP	-0.375	0.606	0.718	0.577	0.514	0.383	-0.728	0.085	-0.796	0.361	0.039	0.340
GBP	-0.835	0.404	-0.162	0.312	0.230	0.178	-0.038	0.348	-0.163	0.003	-0.554	0.685
AUD	-0.843	0.195	-0.308	0.194	-0.064	-0.135	0.106	0.037	-0.014	0.053	-0.720	0.759
NZD	-0.891	0.422	0.027	0.354	0.202	0.113	-0.167	0.171	-0.260	0.039	-0.620	0.784
EUR	-0.946	0.300	0.074	0.316	-0.031	0.143	-0.364	0.018	-0.285	0.111	-0.595	1.000

Technical support and resistance levels

2-Jan-16

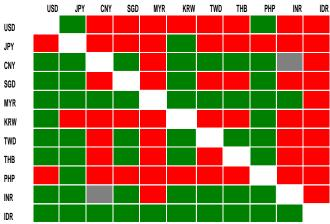
	S2	S 1	Current	R1	R2
EUR-USD	1.2271	1.2300	1.2310	1.2400	1.2481
GBP-USD	1.3724	1.3800	1.3804	1.3870	1.3900
AUD-USD	0.7713	0.7715	0.7783	0.7792	0.7800
NZD-USD	0.7178	0.7200	0.7263	0.7270	0.7300
USD-CAD	1.2668	1.2900	1.2906	1.3000	1.3001
USD-JPY	105.31	106.00	106.67	107.00	108.18
USD-SGD	1.3087	1.3100	1.3182	1.3197	1.3200
EUR-SGD	1.6197	1.6200	1.6227	1.6300	1.6369
JPY-SGD	1.2206	1.2300	1.2358	1.2400	1.2479
GBP-SGD	1.8140	1.8159	1.8196	1.8200	1.8309
AUD-SGD	1.0201	1.0204	1.0259	1.0300	1.0416
Gold	1302.77	1303.60	1318.10	1329.84	1355.76
Silver	16.11	16.30	16.33	16.40	16.82
Crude	59.70	60.00	60.20	62.49	64.16

Source: Bloomberg Source: OCBC Bank



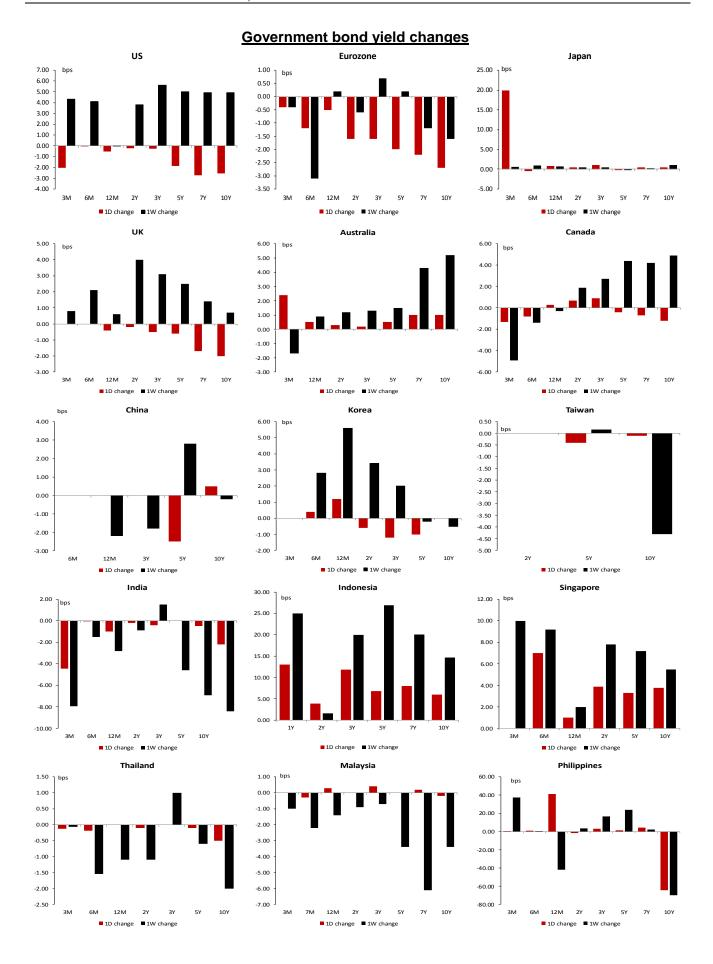
Source: OCBC Bank

Asia FX Heat Map



Source: OCBC Bank







FX Trade Ideas

	-X Hude recas									
<u> </u>	Inception		B/S	Currency	Spot	Target	Stop/Trailing Stop	Rationale		
	TACTICAL									
1	22-Feb-18		В	USD-CAD	1.2696	1.3230	1.2820	Post FOMC minutes, rising implied valuations for the pair		
2	06-Mar-18		s	AUD-USD	0.7765	0.7590	0.7855	Non-hawkish RBA meeting outcome, vulnerability to USD resilience		
3	08-Mar-18		s	USD-JPY	106.00	103.80	107.10	White House policy uncertainty, risk aversion		
	STRUCTURA	AL								
4	19-Jan-18		В	EUR-USD	1.2274	1.2865	1.1975	ECB likely to alter its forward guidance into the spring		
5	31-Jan-18		s	USD-JPY	108.67	102.35	111.85	Market fixation on USD weakness, despite mitigating factors and the BOJ		
6	15-Feb-18		В	GBP-USD	1.4014	1.4855	1.3590	Borad dollar vulerability coupled with hawkish BOE expectations.		
	RECENTLY (CLOSED TRAD	E IDEA	S						
	Inception	Close	B/S	Currency	Spot		Close	Rationale	P/L (%)*	
1	27-Nov-17	26-Jan-18	В	GBP-USD	1.3344		1.4135	Investors may impute Brexit talks in December. Prevailing USD weakness.	+5.56	
2	16-Jan-18	02-Feb-18	s	USD-SGD	1.3230		1.3175	Heavy dollar, positive risk appetite, SGD NEER not excessively strong	+0.39	
3	15-Jan-18	07-Feb-18	В	EUR-USD	1.2199		1.2305	"Hawkish" ECB expectations, positive German political news flow	+0.72	
4	12-Feb-18	14-Feb-18	s	AUD-USD	0.7829		0.7915	Unstable equity/risk appetite environment. Less than hawkish RBA	-1.09	
5	09-Feb-18	15-Feb-18	В	USD-CAD	1.2600		1.2470	Softer crude and fragile appetite towards the cyclicals	-1.03	

Source: OCBC Bank



This publication is solely for information purposes only and may not be published, circulated, reproduced or distributed in whole or in part to any other person without our prior written consent. This publication should not be construed as an offer or solicitation for the subscription, purchase or sale of the securities/instruments mentioned herein. Any forecast on the economy, stock market, bond market and economic trends of the markets provided is not necessarily indicative of the future or likely performance of the securities/instruments. Whilst the information contained herein has been compiled from sources believed to be reliable and we have taken all reasonable care to ensure that the information contained in this publication is not untrue or misleading at the time of publication, we cannot guarantee and we make no representation as to its accuracy or completeness, and you should not act on it without first independently verifying its contents. The securities/instruments mentioned in this publication may not be suitable for investment by all investors. Any opinion or estimate contained in this report is subject to change without notice. We have not given any consideration to and we have not made any investigation of the investment objectives, financial situation or particular needs of the recipient or any class of persons, and accordingly, no warranty whatsoever is given and no liability whatsoever is accepted for any loss arising whether directly or indirectly as a result of the recipient or any class of persons acting on such information or opinion or estimate. This publication may cover a wide range of topics and is not intended to be a comprehensive study or to provide any recommendation or advice on personal investing or financial planning. Accordingly, they should not be relied on or treated as a substitute for specific advice concerning individual situations. Please seek advice from a financial adviser regarding the suitability of any investment product taking into account your specific investment objectives, financial situation or particular needs before you make a commitment to purchase the investment product. OCBC and/or its related and affiliated corporations may at any time make markets in the securities/instruments mentioned in this publication and together with their respective directors and officers, may have or take positions in the securities/instruments mentioned in this publication and may be engaged in purchasing or selling the same for themselves or their clients, and may also perform or seek to perform broking and other investment or securities-related services for the corporations whose securities are mentioned in this publication as well as other parties generally.

This report is intended for your sole use and information. By accepting this report, you agree that you shall not share, communicate, distribute, deliver a copy of or otherwise disclose in any way all or any part of this report or any information contained herein (such report, part thereof and information, "Relevant Materials") to any person or entity (including, without limitation, any overseas office, affiliate, parent entity, subsidiary entity or related entity) (any such person or entity, a "Relevant Entity") in breach of any law, rule, regulation, guidance or similar. In particular, you agree not to share, communicate, distribute, deliver or otherwise disclose any Relevant Materials to any Relevant Entity that is subject to the Markets in Financial Instruments Directive (2014/65/EU) ("MiFID") and the EU's Markets in Financial Instruments Regulation (600/2014) ("MiFIR") (together referred to as "MiFID II"), or any part thereof, as implemented in any jurisdiction. No member of the OCBC Group shall be liable or responsible for the compliance by you or any Relevant Entity with any law, rule, regulation, guidance or similar (including, without limitation, MiFID II, as implemented in any jurisdiction).

Co.Reg.no.:193200032W